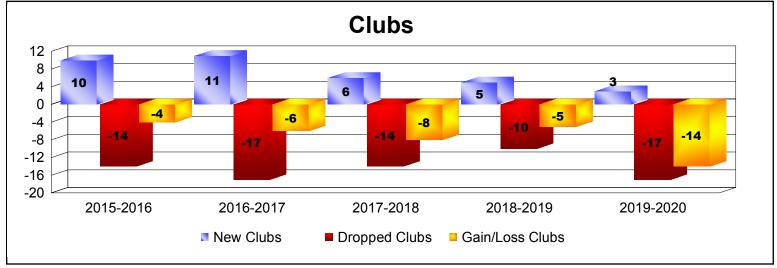
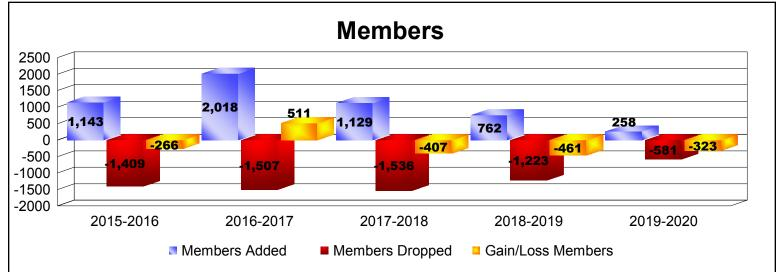
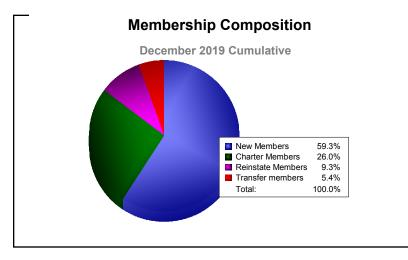
District 321 D

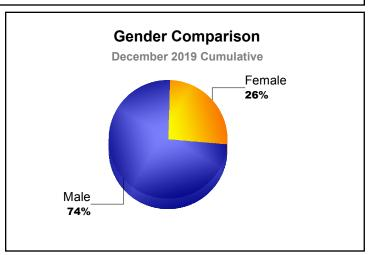
As of December 2019 Cumulative

Year	New Clubs	Dropped Clubs	Gain/ Loss Clubs	New Members	Charter Members	Reinstate Members	Transfer Members	Total Member Added	Total Members Dropped	Gain/ Loss Members
2015-2016	10	-14	-4	554	326	227	36	1143	-1409	-266
2016-2017	11	-17	-6	1308	419	257	34	2018	-1507	511
2017-2018	6	-14	-8	789	198	120	22	1129	-1536	-407
2018-2019	5	-10	-5	416	151	181	14	762	-1223	-461
2019-2020	3	-17	-14	153	67	24	14	258	-581	-323
Average	7	-14	-7	644	232	162	24	1062	-1251	-189









MBR0065 Page 1 of 1 1/6/2020 4:33:09AM